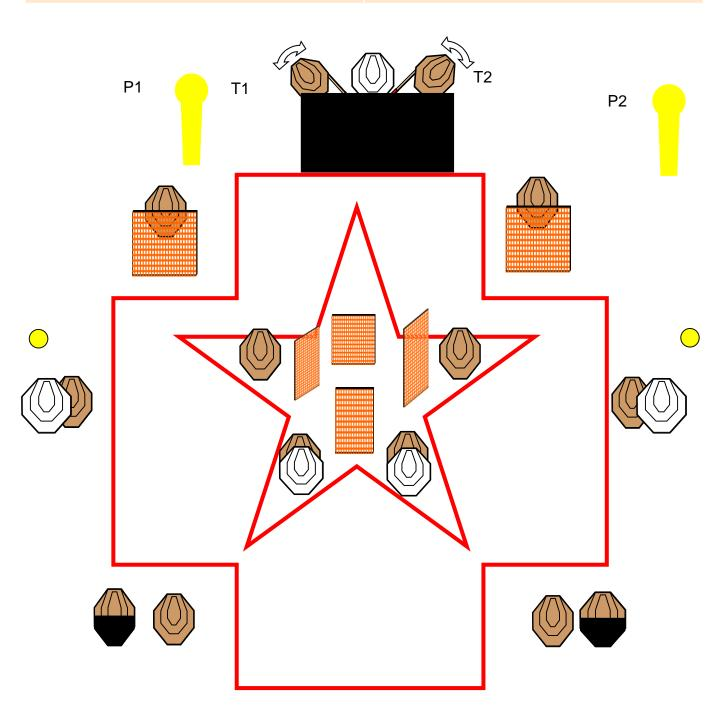
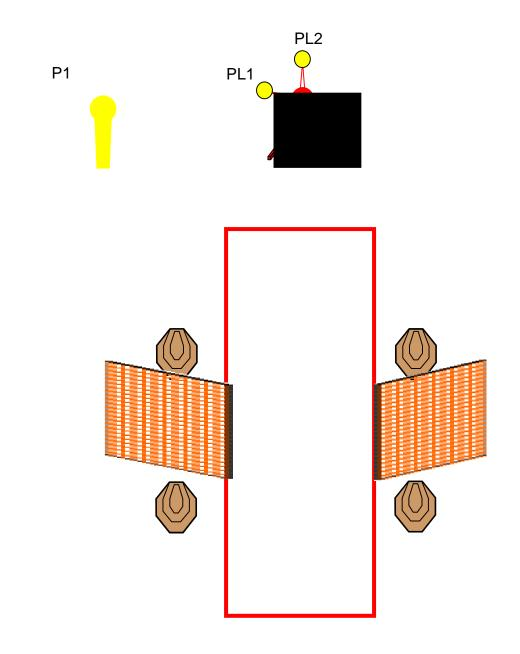


Stage 1 - LONG COURSE	B1
Targets	14 IPSC targets, 2 IPSC mini poppers, 2 IPSC plates
Handgun Ready Condition:	
Rounds to be scored	32
Start position	Standing anywhere in to the designated area, facing down range, as demonstrated.
Stage Procedure:	On start signal engage targets. P1 will activate T1 and P2 will activate T2, T1 and T2 will remain visible at rest.



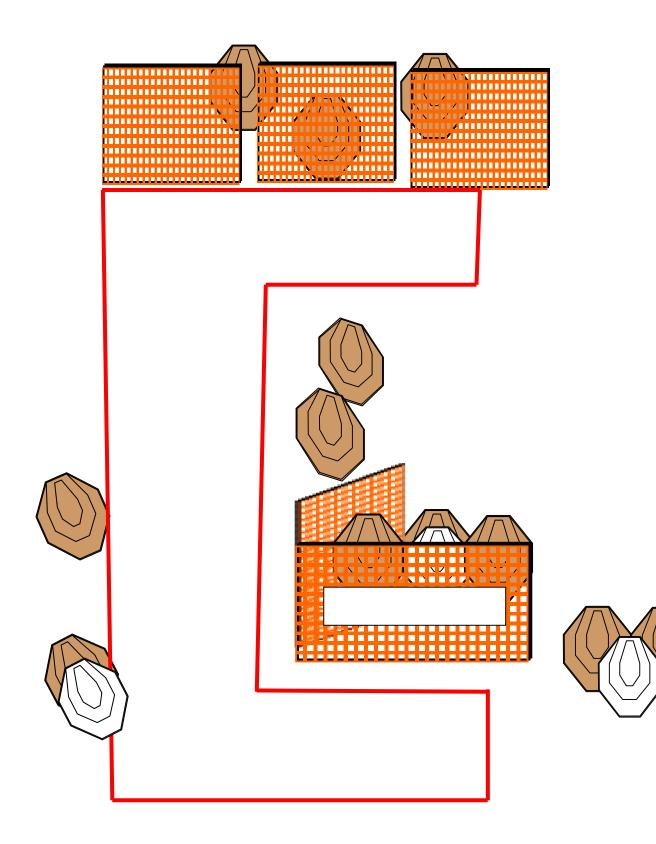


Stage 2 - SHORT COURSE	B2
Targets	4 IPSC targets, 2 IPSC plates, 1 IPSC popper
Handgun Ready Condition:	
Rounds to be scored	11
Start position	Standing anywhere in to the designated area, facing down range, as demonstrated.
Stage Procedure:	On start signal engage targets. P1 will activate PL1 and PL2 which will remain visible at rest.



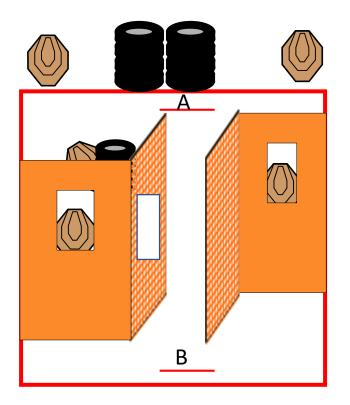


Stage 3 - MEDIUM COURSE	B3
Targets	12 IPSC targets
Handgun Ready Condition:	
Rounds to be scored	24
Start position	Standing anywhere in to the designated area, facing down range, as demonstrated.
Stage Procedure:	On start signal engage targets.





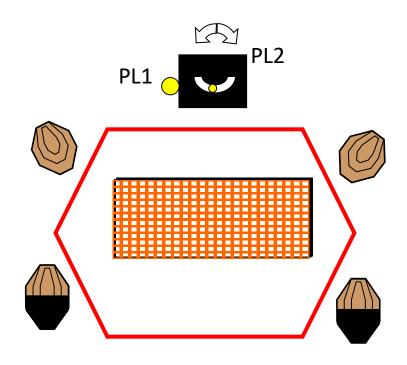
Stage 4 - SHORT COURSE	B4
Targets	6 IPSC targets
Handgun Ready Condition:	
Rounds to be scored	12
Start position	Standing Heels touching the mark A or B, facing down range, as demonstrated.
Stage Procedure:	On start signal engage targets.





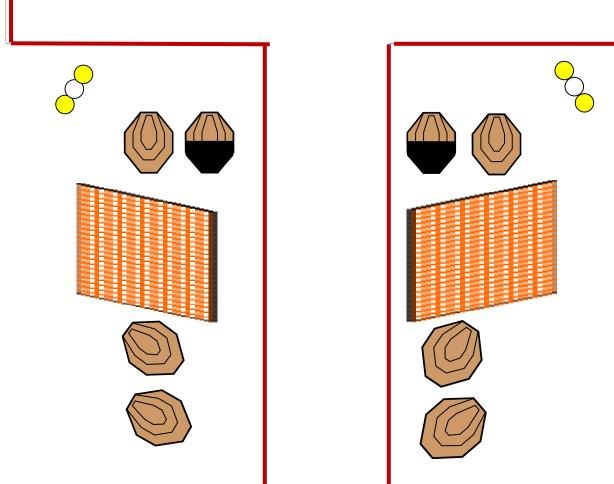


Stage 5 - SHORT COURSE	B4
Targets	4 IPSC targets, 2 IPSC plates
Handgun Ready Condition:	
Rounds to be scored	10
Start position	Standing anywhere in to the designated area, facing down range, as demonstrated.
Stage Procedure:	On start signal engage targets. PL1 will activate PL2 which will remain visible at rest.



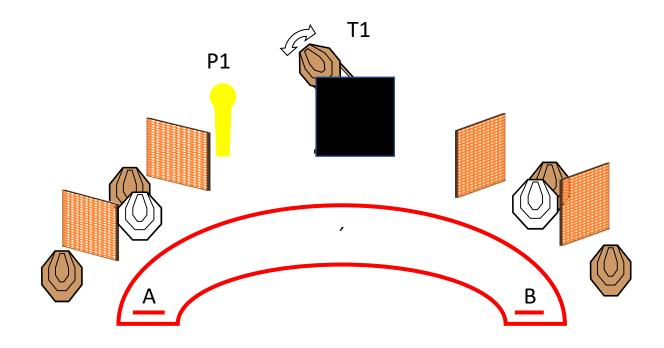


Stage 6 - MEDIUM COURSE	В5
Targets	9 IPSC targets, 4 IPSC plates, 1 IPSC popper
Handgun Ready Condition:	Chamber and magwell empty Holstered
Rounds to be scored	23
Start position	Standing anywhere in to the designated area, facing down range, as demonstrated.
Stage Procedure:	On start signal engage targets. P1 will activate T1 which will remain visible at rest





Stage 7 - SHORT COURSE	B6
Targets	5 IPSC targets, 1 IPSC Popper
Handgun Ready Condition:	
Rounds to be scored	11
Start position	Standing heels touching the mark A or B, facing down range, as demonstrated.
Stage Procedure:	On start signal engage targets <b>ONLY STRONG HAND</b> . P1 will activate T1 which will remain visible at rest.

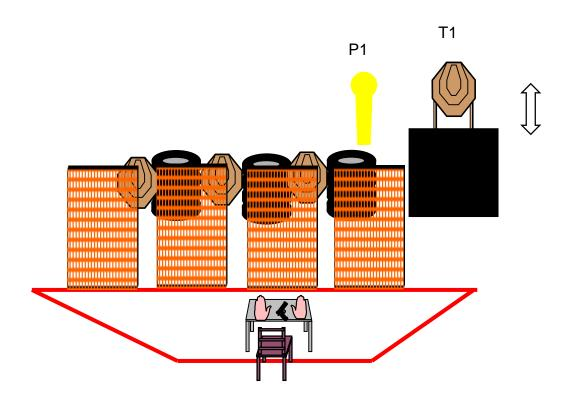


### Taça de Portugal IPSC 2023



Clube de tiro Figueira da Foz

Stage 8 - SHORT COURSE	B6
Targets	4 IPSC targets, 1 IPSC mini popper
Handgun Ready Condition:	Gun loaded on the table.
Rounds to be scored	9
Start position	Sitting in the chair, hands on the table, as demonstrated
Stage Procedure:	On start signal engage targets <b>ONLY WEAK HAND</b> . P1 will activate T1 which will remain visible at rest.

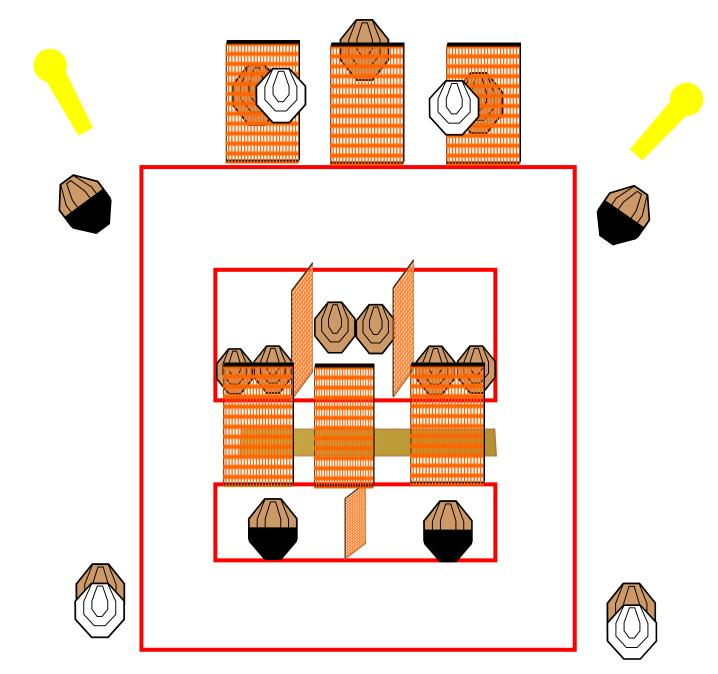


### Taça de Portugal IPSC 2023





Stage 9 - LONG COURSE	В7
Targets	15 IPSC targets, 2 IPSC poppers
Handgun Ready Condition:	
Rounds to be scored	32
Start position	Standing anywhere in to the designated area, facing down range, as demonstrated.
Stage Procedure:	On start signal engage targets.

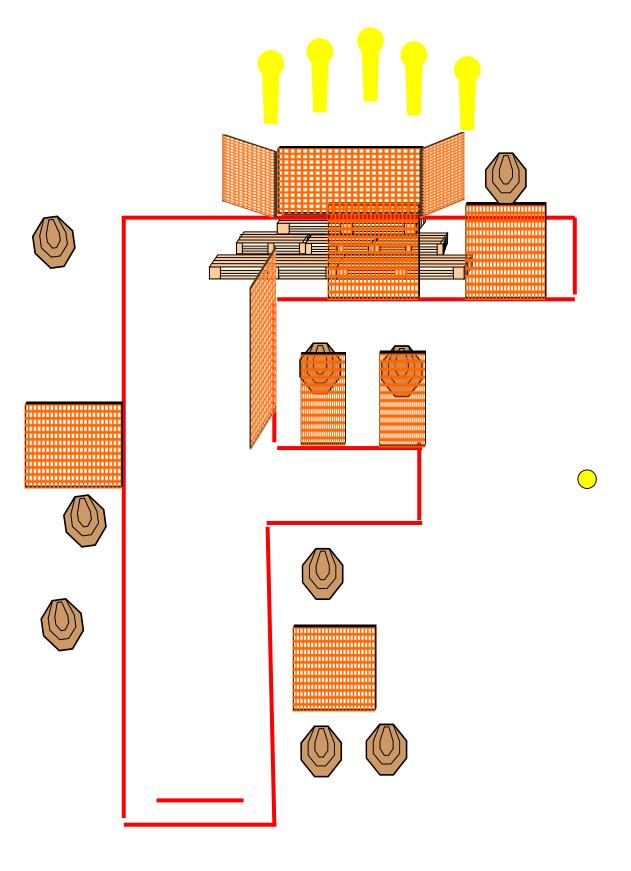


### Taça de Portugal IPSC 2023



Clube de tiro Figueira da Foz

Stage 10 - MEDIUM COURSE	B8
Targets	9 IPSC mini targets, 1 IPSC plates, 5 IPSC mini poppers
Handgun Ready Condition:	
Rounds to be scored	24
Start position	Standing heels touching the mark, facing down range, as demonstrated.
Stage Procedure:	On start signal engage targets.

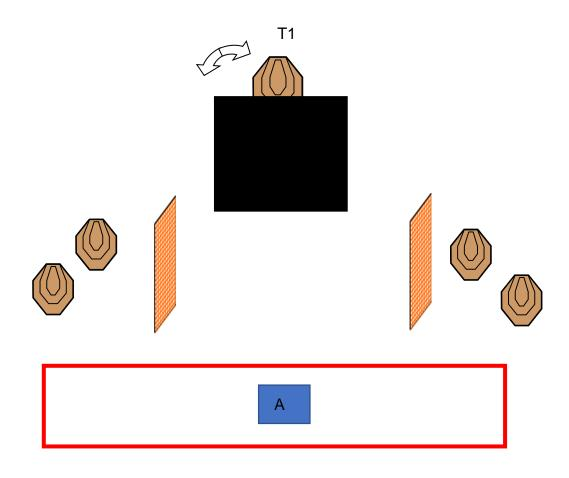


#### Taça de Portugal IPSC 2023 Z



Clube	de	tiro	Figu	ıeira	da	Foz
-------	----	------	------	-------	----	-----

Stage 11 - SHORT COURSE	B9
Targets	5 IPSC targets
Handgun Ready Condition:	Chamber and magwell empty Holstered
Rounds to be scored	10
Start position	Standing anywhere in to the designated area, facing down range, as demonstrated.
Stage Procedure:	On start signal engage targets. T1 is activated by plateform A, T1 will remain visible at rest.





Stage 12 - MEDIUM COURSE	B10
Targets	10 IPSC targets, 2 IPSC plates, 1 IPSC Popper
Handgun Ready Condition:	
Rounds to be scored	23
Start position	Standing heels touching the mark, facing down range, as demonstrated.
Stage Procedure:	On start signal engage targets. P1 will activate PL1 and PL2 which will remain visible at rest.

